Simplicially driven simple contagion

Maxime Lucas , 1,2,* Iacopo Iacopini , 3,* Thomas Robiglio , 4 Alain Barrat , 5,† and Giovanni Petri , 1,2,†,‡

1 Mathematics and Complex Systems Research Area, ISI Foundation, Via Chisola 5, 10126 Turin, Italy

2 CENTAI, Corso Inghilterra 3, 10138 Turin, Italy

³Department of Network and Data Science, Central European University, 1100 Vienna, Austria ⁴Department of Physics, University of Turin, Via Pietro Giuria 1, 10125 Turin, Italy ⁵Aix Marseille Univ, Université de Toulon, CNRS, CPT, Marseille 13009, France

(Received 27 June 2022; accepted 26 January 2023; published 23 March 2023)

Single contagion processes are known to display a continuous transition from an epidemic-free state to an epidemic one, for contagion rates above a critical threshold. This transition can become discontinuous when two simple contagion processes are coupled in a bidirectional symmetric way. However, in many cases, the coupling is not symmetric and the nature of the processes can differ. For example, risky social behaviors—such as not wearing masks or engaging in large gatherings—can affect the spread of a disease, and their adoption dynamics via social reinforcement mechanisms are better described by complex contagion models rather than by simple contagions, more appropriate for disease spreading. Here, we consider a simplicial contagion (describing the adoption of a behavior) that unidirectionally drives a simple contagion (describing a disease propagation). We show, both analytically and numerically, that, above a critical driving strength, such a driven simple contagion can exhibit both discontinuous transitions and bistability, absent otherwise. Our results provide a route for a simple contagion process to display the phenomenology of a higher-order contagion, through a driving mechanism that may be hidden or unobservable in practical instances.

DOI: 10.1103/PhysRevResearch.5.013201

I. INTRODUCTION

Contagion processes have been widely studied using complex networks as the underlying structure supporting the propagation of diseases, innovation, and opinions [1–4]. The most studied examples include *simple contagion* models (where a contagion event can be caused by a single contact), such as the paradigmatic susceptible-infectious-susceptible (SIS), widely used to describe the diffusion of a single pathogen in a population [5,6].

In reality, however, contagion processes often coexist and affect each other [7]. Infectious diseases can indeed display complex comorbidity interactions, in which the presence of a pathogen impacts the individual susceptibility towards another [8], like HIV increasing susceptibility to other sexually transmitted diseases [9]. Modeling efforts in this direction include both cooperation [10–12] and competition [13–15] between diseases. However, to date, models of interacting contagion processes have been developed under two main assumptions: (i) the processes are simple contagions, and (ii) their interaction is symmetric, that is, bidirectional and of

Published by the American Physical Society under the terms of the Creative Commons Attribution 4.0 International license. Further distribution of this work must maintain attribution to the author(s) and the published article's title, journal citation, and DOI.

equal strength. Within these restrictions, cooperative models can display a discontinuous transition to the epidemic state [11], and become indistinguishable at the mean-field level from *complex contagion* models describing social reinforcement [16] (where exposure to multiple sources presenting the same stimulus is needed for the contagion to occur [17]).

Interactions between spreading processes are naturally not restricted to infectious diseases: a social behavior can also dramatically impact the spread of a disease [18-22]. A current and cogent example is the impact of the adoption of risky behaviors (no hand washing, no masks, no self-isolation, or reduction of face-to-face contacts) during the COVID pandemic [22]. Motivated by this example, we challenge both restrictions described above. First, it is known that reinforcement mechanisms influence social behavior so that models of simple contagion—that assume independent pairwise exposures—do not offer the most adequate description [17]. Simplicial contagion has been proposed as an alternative approach to account for simultaneous exposures via group-contagion events [23,24]. Such group ("higherorder") contributions induce discontinuous transitions, bistability, and critical mass phenomena even for single processes [25-29]. Second, most contagion processes do not interact in a symmetric way. This can happen, e.g., for diseases with very different time scales [30], or when considering interactions between a disease and the adoption of prudent behaviors [21], which is instead driven by a phenomenologically and analytically different social contagion process.

Here, we show that a simple contagion (describing infectious disease spreading) can exhibit the characteristics of a simplicial contagion when it is cooperatively driven by a

^{*}These authors contributed equally to this work.

[†]These authors contributed equally to this work.

[‡]Corresponding author: giovanni.petri@centai.eu

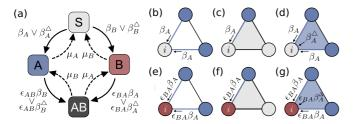


FIG. 1. The model of interacting simplicial contagions. (a) Transition probabilities between the compartments: susceptible (S, gray), infected exclusively by one disease (A or B, respectively blue/red) or by both (AB, black). (b)–(d) A susceptible node i can acquire A after a contact with an infectious k hyperedge (this also includes AB individuals). In (d), since i is part of a 2-simplex composed by two other infectious nodes, the infection can come both from each of the two 1-hyperedges (links) with probability β_A and from the 2-hyperedge with probability β_A . (e)–(g) If i is already infected with B, the probability of getting A for each contact is affected by the coupling factor ϵ_{BA} . The same rules symmetrically apply to B instead of A

simplicial contagion (describing the spread of a risky social behavior). Namely, a simple contagion in the epidemic-free regime can exhibit an abrupt transition to the epidemic regime, as well as bistability, if the cooperative driving by the social process is stronger than a critical value. In particular, in the asymmetrically driven case, discontinuous transitions can only take place when the driving process is simplicial, contrary to the case of symmetric interactions. We describe the phase diagram of the system through a mean-field (MF) approach, complemented by the numerical integration of coupled Markov-chain equations, and provide an analytical expression for the critical value of the cooperation. Finally, we identify effective infectivities as markers of the abrupt driven transition by rewriting the MF equations as a simple contagion with effective parameters.

II. RESULTS

A. Model for interacting simplicial contagion processes

We consider a model for two interacting spreading processes, denoted as A and B, which also include simplicial contagions [23,25]. Individuals are represented by a set of Nnodes that can each be in one of four compartments, following the standard SIS framework [6]: those susceptible to both diseases (S), infected exclusively by one of the two diseases (either A or B), or by both (AB) [see Fig. 1(a)]. The compartment membership of each node i is encoded in three binary variables $x_i^{\gamma} \in \{0, 1\}$, where $\gamma \in \{A, B, AB\}$. If node i is in state γ then $x_i^{\gamma} = 1$, otherwise it is zero; each node has either one nonzero or all zero variables. The density of nodes in state γ is given, at each time t, by $\rho_{\gamma}(t) = \frac{1}{N} \sum_{i=1}^{N} x_i^{\gamma}(t)$. The densities $\vec{\rho}(t) = \{\rho_A(t), \rho_B(t), \rho_{AB}(t)\}$ serve as macroscopic order parameters (with $\rho_S(t) = 1 - \rho_A(t) - \rho_B(t) - \rho_{AB}(t)$ the density of susceptible individuals). Nodes can interact in pairs or larger groups so that contagion events, which cause nodes to change compartment, take place on top of a contact structure that allows for higher-order (nonpairwise) interactions [24,31–33]. We mathematically represent a group encounter as a k hyperedge, a set of k + 1 interacting nodes [34]. For simplicity, we allow for interactions up to dimension k=2, i.e., on 1-hyperedges (links) and 2-hyperedges (triangles). Six parameters—three for each disease—yield contagion and recovery probabilities (Fig. 1). The infectivity of disease $x \in \{A, B\}$ at order k=1, $\beta_{x,1} \equiv \beta_x$, is the probability per unit time for a node i susceptible to pathogen x to acquire x from an "infectious" 1-hyperedge it is part of [Figs. 1(b)-1(d)]. Similarly, $\beta_{x,2} \equiv \beta_x^{\triangle}$ control infections coming from 2-hyperedges [Fig. 1(d)]. Note that all other nodes in the hyperedge need to be infectious for the hyperedge to be considered so. Finally, $\mu_x \in [0, 1]$ denotes the standard spontaneous recovery probability (from x) per unit time.

The interaction between the two contagion processes is controlled via two additional nonnegative parameters, the coupling factors ϵ_{AB} and ϵ_{BA} that multiply the transition probabilities to a double infection (AB) from a single infection (A or B). For example, the transition $B \to AB$ occurs with probability $\epsilon_{BA}\beta_A$ from a pairwise contact with A [see Figs. 1(e)–1(g)]. The two processes cooperate if $\epsilon_{xx'} > 1$ and compete if $\epsilon_{xx'}$ < 1, while they are independent if $\epsilon_{xx'}$ = 1. Note that the symmetry $\epsilon_{AB} = \epsilon_{BA}$ does not need to hold. Furthermore, although the model is defined on a generic higher-order structure, we focus here on simplicial complexes, a particular class of hypergraphs [24]. In a simplicial complex K, by definition, groups of nodes are called simplices and respect downward closure; each sub-simplex $\nu \subset \sigma$ built from subsets of a simplex $\sigma \subset \mathcal{K}$ is also part of the complex \mathcal{K} [in an infectious 2-simplex thus, contagion can occur both through the 1-hyperedges contained and through the 2-hyperedge itself, see Figs. 1(d) and 1(g)]. We make this choice for coherence with previous work [23], but it can be relaxed to more general hypergraphs [25–27,29] without affecting the MF results.

B. Mean-field description

We consider the MF description of the model, obtained under a homogeneous mixing hypothesis [35]. For simplicity, we assume identical recovery rates for the two processes, that is, $\mu_A = \mu_B = \mu$. In fact, for $\mu_A \neq \mu_B$ the equations can be simply refactored in terms of a new parameter $\delta = \mu_A/\mu_B$ leaving the asymptotic dynamics unchanged (see Appendix D). We also introduce the rescaled infectivity parameters $\lambda_x = \beta_x \langle k \rangle / \mu$ and $\lambda_x^\triangle = \beta_x^\triangle \langle k_\triangle \rangle / \mu$, for $x \in \{A, B\}$, where $\langle k \rangle$ and $\langle k_\triangle \rangle$ respectively denote the average numbers of 1- and 2-hyperedges incidents on a node. After rescaling time by μ , the general mean-field equations describing the evolution of the densities are

$$\dot{\rho}_{A} = -\rho_{A} + \lambda_{A}\rho_{S}(\rho_{A} + \rho_{AB}) + \lambda_{A}^{\triangle}\rho_{S}(\rho_{A} + \rho_{AB})^{2} + \rho_{AB} - \epsilon_{AB}\lambda_{B}\rho_{A}(\rho_{B} + \rho_{AB}) - \epsilon_{AB}\lambda_{B}^{\triangle}\rho_{A}(\rho_{B} + \rho_{AB})^{2},$$
(1a)
$$\dot{\rho}_{B} = -\rho_{B} + \lambda_{B}\rho_{S}(\rho_{B} + \rho_{AB}) + \lambda_{B}^{\triangle}\rho_{S}(\rho_{B} + \rho_{AB})^{2} + \rho_{AB} - \epsilon_{BA}\lambda_{A}\rho_{B}(\rho_{A} + \rho_{AB}) - \epsilon_{BA}\lambda_{A}^{\triangle}\rho_{B}(\rho_{A} + \rho_{AB})^{2},$$
(1b)
$$\dot{\rho}_{AB} = -2\rho_{AB} + \epsilon_{AB}\lambda_{B}\rho_{A}(\rho_{B} + \rho_{AB}) + \epsilon_{AB}\lambda_{B}^{\triangle}\rho_{A}(\rho_{B} + \rho_{AB})^{2} + \epsilon_{BA}\lambda_{A}\rho_{B}(\rho_{A} + \rho_{AB}) + \epsilon_{BA}\lambda_{A}^{\triangle}\rho_{B}(\rho_{A} + \rho_{AB})^{2}$$
(1c)

with the additional condition that

$$\rho_S = 1 - \rho_A - \rho_B - \rho_{AB}. \tag{2}$$

In the following, we focus on a simplicial contagion A (representing a risky social behavior) that cooperatively and uni-directionally drives a simple contagion B (representing a disease). We thus set $\lambda_A^{\triangle} > 0$, $\lambda_B^{\triangle} = 0$, $\epsilon_{AB} > 1$, and $\epsilon_{BA} = 1$.

In this scenario, it is convenient to consider the total density of infectious individuals for each contagion, regardless of whether they are also infected by the other one. Formally, we introduce two new variables $\rho_{A_{\text{tot}}} = \rho_A + \rho_{AB}$ and $\rho_{B_{\text{tot}}} = \rho_B + \rho_{AB}$. In other words, $\rho_{A_{\text{tot}}}$ is the total density of people with a risky behavior, having been infected by $B(\rho_{AB})$, or not (ρ_A) . Similarly, $\rho_{B_{\text{tot}}}$ is the total density of people infected by disease B, having a risky behavior (ρ_{AB}) , or not (ρ_B) . After introducing these two variables, we end up with the system of coupled equations (see Appendix A):

$$\dot{\rho}_{A_{\text{tot}}} = \rho_{A_{\text{tot}}} \Big[-1 + \lambda_A \Big(1 - \rho_{A_{\text{tot}}} \Big) + \lambda_A^{\triangle} \rho_{A_{\text{tot}}} \Big(1 - \rho_{A_{\text{tot}}} \Big) \Big], \quad (3a)$$

$$\dot{\rho}_{B_{\text{tot}}} = \rho_{B_{\text{tot}}} \Big[-1 + \lambda_B \Big(1 - \rho_{B_{\text{tot}}} \Big) + \lambda_B (\epsilon_{AB} - 1) \Big(\rho_{A_{\text{tot}}} - \rho_{AB} \Big) \Big], \quad (3b)$$

$$\dot{\rho}_{AB} = -2\rho_{AB} + \epsilon_{AB}\lambda_B (\rho_{A_{\text{tot}}} - \rho_{AB})\rho_{B_{\text{tot}}} + \lambda_A (\rho_{B_{\text{tot}}} - \rho_{AB})\rho_{A_{\text{tot}}} + \lambda_A^{\triangle} (\rho_{B_{\text{tot}}} - \rho_{AB})\rho_{A_{\text{rot}}}^2.$$
 (3c)

Equation (3) includes two known specific cases. First, without any interaction between the processes ($\epsilon_{AB} = \epsilon_{BA} = 1$), $\rho_{B_{\text{tot}}}$ and $\rho_{A_{\text{tot}}}$ evolve independently as a simple and simplicial contagion [23], respectively. Second, by considering only pairwise interactions, $\lambda_A^{\triangle} = 0 = \lambda_B^{\triangle}$, A and B evolve as interacting simple contagions [8]. In the general case we consider ($\epsilon_{BA} = 1$), the dynamics of $\rho_{A_{\text{tot}}}$ is decoupled from the other two variables and drives them.

We first study the nonequilibrium stationary state (NESS) reached by the system of Eq. (3) at large times $\rho_{B_{\text{tot}}}^* = \lim_{t \to \infty} \rho_{B_{\text{tot}}}(t)$, by numerical integration. Figure 2 shows the resulting $\rho_{B_{\text{tot}}}^*$ values and their transitions. The most interesting case is given by $\lambda_B < 1$ as, without a driving process A, the simple contagion process B would be in the epidemic-free absorbing state ($\rho_{B_{\text{tot}}}^* = 0$). We thus illustrate how the B NESS $\rho_{B_{\text{tot}}}^*$ depends on the parameters of the driver A, on the coupling ϵ_{AB} , and how it can transition to the epidemic active state, despite $\lambda_B < 1$.

For $\lambda_A^{\triangle} \leq 1$, we always obtain a continuous transition for $\rho_{B_{tot}}^*$ [see Figs. 2(a) and 2(b)]. On the other hand, if $\lambda_A^{\triangle} > 1$, the driven process can exhibit a discontinuous transition [see Figs. 2(c) and 2(d)]. More precisely, the transition changes from continuous to discontinuous when the coupling parameter ϵ_{AB} becomes larger than a critical value ϵ_{AB}^c . Above this threshold $[\epsilon_{AB} > \epsilon_{AB}^c$, black circles in Fig. 2(c)], there is a discontinuous transition at a critical value λ_A^c that does not depend on ϵ_{AB} . For weaker cooperation [$\epsilon_{AB} < \epsilon_{AB}^c$, white and gray symbols in Fig. 2(c)], a continuous transition occurs from $\rho_{B_{\text{tot}}}^* = 0$ to the epidemic state $\rho_{B_{\text{tot}}}^* > 0$ when λ_A crosses another critical value $\lambda_A^{\prime c} \geqslant \lambda_A^c$. In other words, $\lambda_A^{\prime c}$ is the critical value of λ_A at which the continuous transition occurs, for $\epsilon_{AB} < \epsilon_{AB}^c$, and its value decreases as ϵ_{AB} increases—e.g., from $\lambda_A^{\prime c} \approx 1.1$ (white symbols) to $\lambda_A^{\prime c} \approx 0.7$ (gray symbols). On the contrary, λ_A^c (yellow label) is where the discontinuous

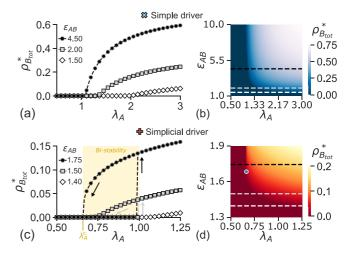


FIG. 2. Abrupt transition induced by a simplicial driver. A simplicial driver process for A, with $\lambda_A^\triangle=2.5$, can induce a discontinuous transition (c), (d), contrary to a simple driver (a), (b), with $\lambda_A^\triangle=0$ [$\lambda_B=0.8$, $\lambda_B^\triangle=0$]. Note the different scales on the horizontal axes. (a), (c) Stationary solutions $\rho_{B_{\text{tot}}}^*$ of the MF Eq. (3) plotted as a function of the rescaled pairwise infectivity λ_A for three values of the driving strength ϵ_{AB} . In (c), the transition of the simple contagion B becomes discontinuous above a critical value of cooperation ϵ_{AB}^c . (b), (d) Heatmaps of $\rho_{B_{\text{tot}}}^*$ as a function of λ_A and ϵ_{AB} . Dashed horizontal lines correspond to the selected ϵ_{AB} values shown in (a) and (c), respectively. The blue dot in (d) highlights the critical point $(\lambda_A^c$, ϵ_{AB}^c). The blue and red crosses represent a visual hint to locate the results within the full phase diagram of Fig. 3.

transition occurs, for $\epsilon_{AB} > \epsilon_{AB}^c$, and does not depend on ϵ_{AB} . Note that $\lambda_A^{\prime c} \to \lambda_A^c$ in the limit $\epsilon_{AB} \to \epsilon_{AB}^c$.

It is important to note that the epidemic-free absorbing state $\rho_{B_{\text{tot}}}^* = 0$ remains stable as long as $\lambda_A < 1$. As a consequence, there is a region of bistability $\lambda_A^c < \lambda_A < 1$ (region shaded with yellow background) for $\epsilon_{AB} > \epsilon_{AB}^c$. Bistability can also be observed when $\epsilon_{AB} < \epsilon_{AB}^c$ in the region $\lambda_A^{\prime c} < \lambda_A < 1$ (gray symbols) as long as $\lambda_A^{\prime c} < 1$. For $\lambda_A^{\prime c} \geqslant 1$ (white symbols), the continuous transition occurs for values larger than one and there is no region of bistability. Finally, when $\lambda_A^{\prime c} < 1$, the stability of the absorbing state implies the existence of a forward discontinuous transition at $\lambda_A^{\prime c} = 1$ (upward arrows). In conclusion, the simple contagion B exhibits characteristics of a simplicial contagion—an abrupt transition and bistability—due to the driving of the simplicial contagion A.

To analytically explain this behavior, we need to find the NESS by setting $\dot{\rho}_x = 0$ (see Appendix B for additional details). Solving $\dot{\rho}_{A_{\text{tot}}} = 0$, as Eq. (3a) exactly maps back to the single simplicial contagion analyzed in Ref. [23], leads to a trivial solution $\rho_{A_{\text{tot}}}^* = 0$ and two other NESS $\rho_{A_{\text{tot}}}^{*,\pm}$. Similarly, solving the full two-dimensional system ($\rho_{B_{\text{tot}}}$, ρ_{AB}) leads to the absorbing state (0,0) and the implicit solutions for $\rho_{B_{\text{tot}}}^*$:

$$\rho_{B_{\text{tot}}}^{*,\pm} = 1 - \frac{1}{\lambda_B} + \left(\rho_{A_{\text{tot}}}^{*,\pm} - \rho_{AB}^{*,\pm}\right) (\epsilon_{AB} - 1). \tag{4}$$

Equation (4) implicitly contains two solutions \pm from $\rho_{A_{\rm tot}}^{*,\pm}$ and $\rho_{AR}^{*,\pm}$.

Using the implicit solutions in Eq. (4), we can understand the behavior shown in Fig. 2. If λ_A^{\triangle} < 1 [Figs. 2(a) and 2(b)],

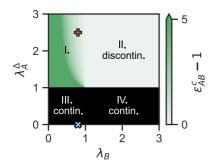


FIG. 3. Phase diagram of the system. The $(\lambda_B, \lambda_A^\triangle)$ parameter space exhibits four regions. In region I $(\lambda_B \leqslant 1, \lambda_A^\triangle)$ parameter space exhibits four regions. In region I $(\lambda_B \leqslant 1, \lambda_A^\triangle)$ parameter goes an abrupt transition if the driving cooperation is strong enough, $\epsilon_{AB} > \epsilon_{AB}^c$. The value of ϵ_{AB}^c is represented by shades of green. For visual clarity, the green scale is truncated at a maximum value of five, so that larger values are represented by the same color as five. The red cross corresponds to the case shown in Figs. 2(c) and 2(d). In region II $(\lambda_B > 1, \lambda_A^\triangle)$ 1), $\epsilon_{AB}^c = 1$ and the transition is discontinuous for all $\epsilon_{AB} > 1$. For $\lambda_A^\triangle \leqslant 1$, that is regions III and IV, the transition is always continuous. The blue cross indicates the case shown in Figs. 2(a) and 2(b).

 $\rho_{A_{\text{tot}}}^*$ exhibits a continuous transition at $\lambda_A = 1$, below which it is zero (see [23]). This implies that ρ_{AB} also goes to the absorbing state if $\lambda_A < 1$: if nobody is infected by A, nobody can be infected by both A and B. As a consequence, the term coming from the cooperation vanishes: $\rho_{A_{\text{tot}}}^{*,\pm} - \rho_{AB}^{*,\pm} = 0$. Hence, from Eq. (4), we have $\lim_{\lambda_A \to 1^-} \rho_{B_{\text{tot}}}^{*,\pm} = 1 - \frac{1}{\lambda_B} \leqslant 0$ (recall $\lambda_B < 1$). If negative, it is not a valid solution and only the absorbing state is valid. As λ_A increases above one, $ho_{A_{
m tot}}^{*,+}$ increases continuously [23], leading $ho_{B_{
m tot}}^{*,\pm}$ to also cross continuously zero at a certain $\lambda_A \geqslant 1$. For $\lambda_A^{\triangle} \geqslant 1$ instead, $\rho_{A_{\text{tot}}}^*$ has a discontinuous transition at $\lambda_A = \lambda_A^c$ which implies that ρ_{AB}^* has one, too. Consequently, from Eq. (4), since $\lambda_B < 1$, we have $\lim_{\lambda_A \to \lambda_A^{c,-}} \rho_{B_{\text{tot}}}^* = 0$, but $\lim_{\lambda_A \to \lambda_A^{c,+}} \rho_{B_{\text{tot}}}^{*,\pm} > 0$ above a certain value $\epsilon_{AB} > \epsilon_{AB}^c$. Hence, this critical value ϵ_{AB}^c can be derived analytically by solving $\rho_{B_{\text{tot}}}^{*,+} = 0$ at λ_A^c . In other words, we find the critical driving strength ϵ_{AB}^c by finding the curve $\rho_{B_{\text{tot}}}^{*,+}$, between the gray and black curves in Fig. 2(c), such that it reaches zero at λ_A^c . This corresponds to the case $\lambda_B \leq 1$, $\lambda_A^{\triangle} > 1$ which we denoted as region I in Fig. 3. Similarly, if $\lambda_B > 1$ instead (with $\lambda_A^{\triangle} > 1$, region II), it suffices solving $\rho_{B_{\text{tot}}}^{*,+} = 1 - 1/\lambda_B$ at λ_A^c because $1 - 1/\lambda_B$ is now the pretransition NESS. In summary, the discontinuity is controlled by the term coming from the cooperation, $(\rho_{A_{\text{tot}}}^{*,\pm} - \rho_{AB}^{*,\pm})(\epsilon_{AB} - 1)$ which will be discontinuous if A has a discontinuous transition.

In short, the nature of the transition depends on the new second term induced by the driving in Eq. (4) and, in particular, on the λ_A value at which it becomes positive. This fact allows us to obtain the critical ϵ_{AB}^c at which the discontinuous transition in B becomes possible (Fig. 3):

$$\epsilon_{AB}^{c} = \begin{cases} \frac{\sqrt{\lambda_{A}^{\triangle} - \lambda_{B}}}{(\sqrt{\lambda_{A}^{\triangle} - 1})\lambda_{B}} & \text{in region I } (\lambda_{B} \leqslant 1, \lambda_{A}^{\triangle} > 1), \\ 1 & \text{in region II } (\lambda_{B} > 1, \lambda_{A}^{\triangle} > 1). \end{cases}$$
(5)

In region I, increasing λ_A^{\triangle} or λ_B makes ϵ_{AB}^c decrease, so that discontinuous transitions are obtained for smaller values of

the driving strength ϵ_{AB} . In fact, $\epsilon_{AB}^c \to +\infty$ as $\lambda_A^\triangle \to 1$ or $\lambda_B \to 0$. In region II, all values of cooperation $\epsilon_{AB} > 1$ yield a discontinuous transition. Finally, no critical value of cooperation can be defined in regions III and IV ($\lambda_A^\triangle \leqslant 1$), where transitions are always continuous.

C. Effective formalism

In this section, we devise an effective contagion theory to highlight the origins of the observed transitions. In particular, we saw that, for $\epsilon_{AB} > \epsilon_{AB}^c$ —that is, when simplicial behavior is possible for B—the driven process B will exhibit discontinuous transitions as a function of λ_A . We illustrate how this phenomenology emerges by rewriting the dynamics of B as an effective simple contagion following Ref. [16].

First, note that we can rewrite the MF equation of the single simplicial $\rho_{A_{101}}$ from Eq. (3a) as a simple contagion

$$\dot{\rho}_{A_{\text{tot}}} = -\rho_{A_{\text{tot}}} + \tilde{\lambda}_A \, \rho_{A_{\text{tot}}} \left[1 - \rho_{A_{\text{tot}}} \right], \tag{6}$$

with effective infectivity $\tilde{\lambda}_A = \lambda_A + \lambda_A^{\triangle} \rho_{A_{\text{tot}}}$. As expected, the effective infectivity depends on both the simple and simplicial infectivities. Since Eq. (6) is written as a simple contagion, its well known stationary solutions given by $1 - 1/\tilde{\lambda}_A$ and the effective infectivity also has a critical value of one.

Similarly, we can also rewrite Eq. (3b) of the driven $\rho_{B_{\text{tot}}}$ as a simple contagion

$$\dot{\rho}_{B_{\text{tot}}} = -\rho_{B_{\text{tot}}} + \tilde{\lambda}_B \, \rho_{B_{\text{tot}}} [1 - \rho_{B_{\text{tot}}}], \tag{7}$$

with effective infectivity

$$\tilde{\lambda}_B = \lambda_B + \lambda_B (\epsilon_{AB} - 1) \frac{1}{1 - \rho_{B_{\text{tot}}}} \rho_A. \tag{8}$$

Since we observed characteristics of the driver A in the driven contagion B, we may want to further cast its effective infectivity into a form similar to that of A: $\tilde{\lambda}_B = \lambda_B + \lambda_B^{\triangle} \rho_{B_{tot}}$. This is achieved by defining an effective simplicial infectivity

$$\tilde{\lambda}_B^{\triangle} = \lambda_B (\epsilon_{AB} - 1) \frac{\rho_A}{\rho_{B_{\text{tot}}} (1 - \rho_{B_{\text{tot}}})}, \tag{9}$$

which implicitly depends on λ_A and λ_A^{\triangle} through ρ_A (see additional Fig. 6).

If there is no interaction ($\epsilon_{AB} = 1$), we recover $\tilde{\lambda}_{B} = \lambda_{B}$ because the effective simplicial infectivity vanishes, $\tilde{\lambda}_{B}^{\triangle} = 0$, as expected. More importantly, since $\rho_{B_{\text{tot}}}$ evolves according to the effectively simple contagion of Eq. (7), its stationary solution is given by $1 - 1/\tilde{\lambda}_B$ which yields a critical value $\tilde{\lambda}_B = 1$. This can help distinguish between the transitions observed in Fig. 2. Indeed, below the critical value, $\tilde{\lambda}_B < 1$, the only stable NESS of $\rho_{B_{tot}}$ is zero, and above it there is also a positive solution. Thus, the driven contagion B has a transition to an epidemic state if and only if $\tilde{\lambda}_B$ crosses one as λ_A increases. Finally and most importantly, this transition is discontinuous if and only if the transition of λ_B across the value one is discontinuous. This can be seen by comparing the three curves in Fig. 4(a)—crossing the value one (white background) discontinuously (black) or continuously (gray and white)—with the corresponding curves for $\rho_{B_{\text{tot}}}^*$ in Fig. 2(c).

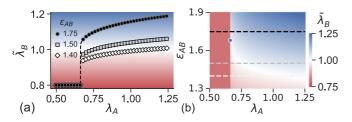


FIG. 4. The discontinuous nature of the driven contagion B can be determined from its effective infectivity $\tilde{\lambda}_B$. (a) We show $\tilde{\lambda}_B$ against the infectivity λ_A for several values of cooperation ϵ_{AB} , corresponding to the curves in Fig. 2(c). The full phase diagram as a function of both λ_A and ϵ_{AB} is shown as a heatmap in panel (b), where the dot corresponds to the critical point $(\lambda_A^c, \epsilon_{AB}^c)$. The background color in (a) corresponds to the colorbar in (b). It corresponds to the values of the vertical axis and highlight visually the critical value $\tilde{\lambda}_B = 1$.

D. Temporal properties

So far, we lack information about the temporal trajectories, which, in practical settings, are often the only data available. Consider observing the spread of B via $\rho_{B_{\text{tot}}}(t)$, while the driving social contagion process A remains unobservable. Interestingly, the observed B evolves differently depending on the initial conditions of the hidden process A.

We show the phenomenology described beyond the homogeneous mixing hypothesis by shifting to a Markov-chain formalism [36,37]. With this microscopic approach we can encode any interaction structure between nodes—contrary to MF approaches that assume homogeneous mixing of the population—while keeping the computational cost lower than the one required for Monte Carlo simulations. The complete Markov-chain description of our model can be found in Appendix C. We build a synthetic random simplicial complex up to dimension two by means of the generative model introduced in Ref. [23]. This model, a direct extension of Erdös-Rényi-like models for graphs, allows to generate a simplicial complex starting from a number of nodes that get randomly connected to form simplices. Here we generate a simplicial complex with N = 2000 nodes having $\langle k \rangle = 20$ and $\langle k^{\triangle} \rangle = 6$, and integrate the associated Markov equations to follow the temporal evolution of the

We consider the scenario of the black curve ($\epsilon_{AB} = 1.75$) of Fig. 2(b), that is, with a simplicial driver A ($\lambda_A^{\triangle} = 2.5$). We fix all other parameters, including the initial condition $\rho_{B_{\text{tot}}}(0)$, but vary the initial condition of the driver, $\rho_{A_{\text{tot}}}(0)$. As shown in Fig. 5, if the driver contagion A is in the endemic regime but not in the bistability region (e.g., $\lambda_A = 1.2$), $\rho_{B_{\text{tot}}}$ reaches the same NESS for all values of $\rho_{A_{\text{tot}}}(0)$, but with different transient dynamics and even nonmonotonic evolutions [Fig. 5(a)]. Moreover, if the simplicial driver is in the bistability region ($\lambda_A = 0.7$), it induces bistability in B; $\rho_{B_{\text{tot}}}(t)$ can reach two different states, depending on the driving initial condition, even though all "visible" B parameters are fixed [Fig. 5(b)]. Note that this bistability emerges only if the driving is simplicial with $\lambda_A^{\triangle} > 1$ (see also additional Fig. 7).

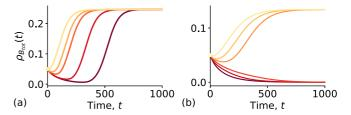


FIG. 5. The temporal evolution of the simple contagion B is affected by the initial conditions of the (hidden) simplicial driver A. We show $\rho_{B_{\text{tot}}}$ over time, resulting from the numerical integration of the Markov-chain equations for a simplicial complex with N=2000 nodes, $\langle k \rangle = 20$, and $\langle k^{\triangle} \rangle = 6$, for A in (a) the endemic region $\lambda_A = 1.2$, and (b) the bistable region, $\lambda_A = 0.7$. Shades of red from dark to light represent a range of initial conditions of the driver $\rho_A(0)$ from 0.001 to 0.35 [see additional Fig. 7 for the temporal evolution of $\rho_A(t)$]. In (b), the simple contagion process B can reach one of two stationary states, depending on the initial conditions of the driver A. Other parameters are set to $\lambda_B = 0.8$, $\lambda_B^{\triangle} = 0$, $\epsilon_{AB} = 1.75$, and $\lambda_A^{\triangle} = 2.5$.

III. DISCUSSION

In conclusion, our results highlight that an abrupt transition in the observed process can occur as a function of the control parameter of a second—potentially hidden—driver process. Consider an observer of an epidemic process of unknown nature. A natural intervention would try to reduce the intrinsic infectivity of the spreading pathogen, e.g., through pharmaceutical interventions or reduction of social contacts (sanitary lockdowns). This would, however, lead only to a continuous change in the incidence. However, if the spread is driven by an underlying complex contagion, then acting on the hidden driver process (e.g., trying to reduce the social adoption of risky behaviors) could more effectively lead to an abrupt transition to the epidemic-free state (if the interaction is strong enough $\epsilon_{AB} > \epsilon^c_{AB}$). Finally, different populations could be characterized by different properties of the hidden behavioral contagion process (different values of λ_A and λ_A^{Δ} values), thus leading to a large diversity of temporal evolutions, and—potentially—of final outcomes of the pathogen's spread, without the need for different intrinsic infectivity properties of the pathogen across these populations.

Results also suggest that other driving spreading processes could yield a similar phenomenology if they exhibit a discontinuous transition (e.g., [38]), inducing a change from a continuous to a discontinuous transition in the driven process. We note in this context that the framework of Ref. [39] suggests a universal route to abrupt transitions, achieved through the addition of a control parameter to a process that displays a continuous phase transition. However, the situation that we have explored here broadens the picture. Indeed, if both spreading processes are simple contagions, it appears that a bidirectional interaction (leading to a feedback loop) is an additional necessary condition for a discontinuous transition to emerge. In the case of a unidirectional coupling, instead, the driving process needs to be itself simplicial with bistability. Our results thus provide a different route to the emergence of abrupt transitions in epidemic-like processes due to the asymmetric coupling of the contagion dynamics, as opposed to the addition of a control parameter [39]. This resonates with recent results in synchronization phenomena [40]. The exact conditions under which these routes apply to coupled systems in general would be an interesting direction for future work. Another interesting perspective would consist of the analysis of real-world data and the development of tools to detect the footprints of simple, complex, or coupled processes from observed time series [41] in order to discriminate them or, potentially, perform full reconstruction [42].

The code used in this study is available at [43].

ACKNOWLEDGMENTS

We would like to thank David Soriano Paños for a helpful discussion. I.I. acknowledges support from the James S. McDonnell Foundation 21st Century Science Initiative Understanding Dynamic and Multi-scale Systems - Postdoctoral Fellowship Award. A.B. acknowledges support from the Agence Nationale de la Recherche (ANR) Project DATARE-DUX (ANR-19-CE46-0008). M.L. and G.P. acknowledge partial support from the Intesa Sanpaolo Innovation Center during the preparation of this work.

APPENDIX A: DERIVATION OF MF DESCRIPTION

As explained in the main text, we focus on the case $\epsilon_{BA}=1$, $\lambda_B^{\triangle}=0$, so that Eq. (1) becomes

$$\dot{\rho}_{A} = -\rho_{A} + \lambda_{A}\rho_{S}(\rho_{A} + \rho_{AB}) + \lambda_{A}^{\triangle}\rho_{S}(\rho_{A} + \rho_{AB})^{2} + \rho_{AB} - \epsilon_{AB}\lambda_{B}\rho_{A}(\rho_{B} + \rho_{AB}), \qquad (A1a)$$

$$\dot{\rho}_{B} = -\rho_{B} + \lambda_{B}\rho_{S}(\rho_{B} + \rho_{AB}) + \rho_{AB} - \lambda_{A}\rho_{B}(\rho_{A} + \rho_{AB}) - \lambda_{A}^{\triangle}\rho_{B}(\rho_{A} + \rho_{AB})^{2}, \qquad (A1b)$$

$$\dot{\rho}_{AB} = -2\rho_{AB} + \epsilon_{AB}\lambda_{B}\rho_{A}(\rho_{B} + \rho_{AB})$$

 $+\lambda_A \rho_B(\rho_A + \rho_{AB}) + \lambda_A^{\triangle} \rho_B(\rho_A + \rho_{AB})^2$. (A1c)

Then, we apply the following change of variables: $\rho_{A_{\text{tot}}} = \rho_A + \rho_{AB}$, $\rho_{B_{\text{tot}}} = \rho_B + \rho_{AB}$. This yields

$$\dot{\rho}_{A_{\text{tot}}} = (-\rho_A - \rho_{AB}) + \lambda_A \rho_{A_{\text{tot}}} [1 - \rho_{B_{\text{tot}}} - \rho_A + \rho_B]
+ \lambda_A^{\triangle} \rho_{A_{\text{tot}}}^2 [1 - \rho_{B_{\text{tot}}} - \rho_A + \rho_B],$$
(A2a)

$$\dot{\rho}_{B_{\text{tot}}} = (-\rho_B - \rho_{AB}) + \lambda_B \rho_{B_{\text{tot}}} [1 - \rho_{A_{\text{tot}}} - \rho_B + \epsilon_{AB} \rho_A],$$
(A2b)

$$\dot{\rho}_{AB} = -2\rho_{AB} + \epsilon_{AB}\lambda_B\rho_A\rho_{B_{\text{tot}}} + \lambda_A\rho_B\rho_{A_{\text{tot}}} + \lambda_A^{\triangle}\rho_B\rho_{A_{\text{tot}}}^2.$$
(A2c)

We further rewrite this by replacing all remaining ρ_A and ρ_B , and using the identity $1 - \rho_{B_{\text{tot}}} - \rho_A + \rho_B = 1 - \rho_{A_{\text{tot}}}$:

$$\dot{\rho}_{A_{\text{tot}}} = -\rho_{A_{\text{tot}}} + \lambda_A \rho_{A_{\text{tot}}} [1 - \rho_{A_{\text{tot}}}] + \lambda_A^{\triangle} \rho_{A_{\text{tot}}}^2 [1 - \rho_{A_{\text{tot}}}],$$
(A3a)

$$\begin{split} \dot{\rho}_{B_{\text{tot}}} &= -\rho_{B_{\text{tot}}} + \lambda_B \rho_{B_{\text{tot}}} [1 - \rho_{A_{\text{tot}}} - \rho_{B_{\text{tot}}} + \rho_{AB} \\ &+ \epsilon_{AB} (\rho_{A_{\text{tot}}} - \rho_{AB})], \end{split} \tag{A3b}$$

$$\dot{\rho}_{AB} = -2\rho_{AB} + \epsilon_{AB}\lambda_B(\rho_{A_{\text{tot}}} - \rho_{AB})\rho_{B_{\text{tot}}} + \lambda_A(\rho_{B_{\text{tot}}} - \rho_{AB})\rho_{A_{\text{tot}}} + \lambda_A^{\triangle}(\rho_{B_{\text{tot}}} - \rho_{AB})\rho_{A_{\text{tot}}}^2,$$
 (A3c)

which can be refactored to obtain Eq. (3) from the main text.

APPENDIX B: DERIVATION OF THE MF FIXED POINTS

Equation (3a) is the same as the simplicial contagion from Ref. [23], and its nontrivial solutions are

$$\rho_{A_{\text{tot}}}^{*,\pm} = \frac{\left(\lambda_A^{\triangle} - \lambda_A\right) \pm \sqrt{\left(\lambda_A - \lambda_A^{\triangle}\right)^2 + 4\lambda_A^{\triangle}(\lambda_A - 1)}}{2\lambda_A^{\triangle}}.$$
 (B1)

For this isolated case, we know that λ_A^\triangle controls the type of transition to the epidemic state [23]. That is, for $\lambda_A^\triangle\leqslant 1$, the bifurcation diagram has a continuous transition at $\lambda_A=1$ from $\rho_{A_{\text{tot}}}^*=0$ to the epidemic state $\rho_{A_{\text{tot}}}^{*,+}$. When instead $\lambda_A^\triangle>1$, a discontinuous transition to $\rho_{A_{\text{tot}}}^{*,+}$ occurs at $\lambda_A^c=-\lambda_A^\triangle+2\sqrt{\lambda_A^\triangle}\leqslant 1$. The epidemic-free state remains stable for $\lambda_A\leqslant 1$, but becomes unstable above. This leads to bistability in the parameter region $\{\lambda_A^\triangle>1,\lambda_A^c\leqslant \lambda_A\leqslant 1\}$. The discontinuous transition is therefore the direct consequence of a sufficiently strong three-body (higher-order) interaction in A ($\lambda_A^\triangle>1$).

The remaining two-dimensional system ($\rho_{B_{tot}}$, ρ_{AB}) can be solved analytically by hand or with the help of software such as *Mathematica* [44]. As discussed, the implicit solution for Eq. (3b) is given by Eq. (4).

To solve for ρ_{AB} , we rewrite Eq. (3c) by factorizing and setting the left-hand side to zero:

$$0 = -2\rho_{AB} + \epsilon_{AB}\lambda_B(\rho_{A_{\text{tot}}} - \rho_{AB})\rho_{B_{\text{tot}}}$$
$$+ \lambda_A(\rho_{B_{\text{tot}}} - \rho_{AB})\rho_{A_{\text{tot}}} + \lambda_A^{\triangle}(\rho_{B_{\text{tot}}} - \rho_{AB})\rho_{A_{\text{tot}}}^2, \qquad (B2)$$

$$= \rho_{AB} \left[-2 - \epsilon_{AB} \lambda_B \rho_{B_{\text{tot}}} - \lambda_A \rho_{A_{\text{tot}}} - \lambda_A^{\triangle} \rho_{A_{\text{tot}}}^2 \right]$$
$$+ \rho_{A_{\text{tot}}} \rho_{B_{\text{tot}}} \left[\epsilon_{AB} \lambda_B + \lambda_A + \lambda_A^{\triangle} \rho_{A_{\text{tot}}} \right], \tag{B3}$$

from which we already see that $\rho_{AB}^*=0$ if $\rho_{A_{\text{tot}}}=0$ or $\rho_{B_{\text{tot}}}=0$. Now, we inject the expression of $\rho_{B_{\text{tot}}}^*$ from Eq. (4) and cast the equation into quadratic form in ρ_{AB} :

$$0 = A\rho_{AB}^2 + B\rho_{AB} + C, (B4)$$

where

$$A = + \epsilon_{AB} \lambda_B E_{AB}^-, \tag{B5}$$

$$B = -2 - \epsilon_{AB} \lambda_B \left(\Lambda_B^- + E_{AB}^- \rho_{A_{tot}}^* \right)$$
$$- (\lambda_A + E_{AB}^- K) \rho_{A_{tot}}^* - \lambda_A^\triangle \rho_{A_{tot}}^{*2}, \tag{B6}$$

$$C = \rho_{A_{\text{tot}}}^* K \left(\Lambda_B^- + E_{AB}^- \rho_{A_{\text{tot}}}^* \right). \tag{B7}$$

To shorten the notation, we have also defined

$$E_{AB}^{-} = \epsilon_{AB} - 1, \tag{B8}$$

$$\Lambda_i^- = 1 - 1/\lambda_i, \tag{B9}$$

$$K = \epsilon_{AB}\lambda_B + \lambda_A + \lambda_A^{\triangle}\rho_A^* . \tag{B10}$$

The nonzero solutions for ρ_{AB} is the standard quadratic solution

$$\rho_{AB}^{*,\pm} = \frac{-B \pm \sqrt{B^2 - 4AC}}{2A},\tag{B11}$$

which, unfolded, is an expression in terms of the parameters of the system only. These together with $\rho_{A_{\text{tot}}}^*$ can be reinjected into Eq. (4) for $\rho_{B_{\text{lot}}}^*$ to close the system.

APPENDIX C: MARKOV-CHAIN APPROACH

Here, we write a system of coupled Markov-chain equations which govern the microscopic evolution of our model [36,37]. More precisely, we can write down the conditional probability $P(x_i^\gamma(t+1)=1|\mathbf{x}(t),\theta,\mathbf{A})\equiv p_\gamma^i(t)$ of finding each node i in state $\gamma\in\{S,A,B,AB\}$ at time t+1 given the probability vector representing the status of all nodes at time t $\mathbf{x}(t)=x_i^\gamma(t)$, the model parameters $\theta=\{\beta_A,\beta_A^\triangle,\beta_B,\beta_B^\triangle,\mu_A,\mu_B,\epsilon_{AB},\epsilon_{BA}\}$, and the structure \mathbf{A} . Using the simplified notation $p_\gamma^i(t)$, we impose that, at each time,

$$p_{S}^{i}(t) = 1 - p_{A}^{i}(t) - p_{R}^{i}(t) - p_{AR}^{i}(t).$$
 (C1)

The Markov-chain equations for the three states are the following:

$$\begin{split} p_{AB}^{i}(t+1) &= + p_{B}^{i}(t)(1 - \mu_{B}) \left(1 - q_{A}^{i}(t)\right) \\ &+ p_{A}^{i}(t)(1 - \mu_{A}) \left(1 - q_{B}^{i}(t)\right) \\ &+ p_{AB}^{i}(t)(1 - \mu_{A})(1 - \mu_{B}), \qquad \text{(C2a)} \\ p_{A}^{i}(t+1) &= + p_{AB}^{i}(t)\mu_{B}(1 - \mu_{A}) \\ &+ p_{A}^{i}(t)(1 - \mu_{A})q_{B}^{i}(t) \\ &+ p_{B}^{i}(t)\mu_{B} \left(1 - q_{A}^{i}(t)\right) \\ &+ p_{S}^{i}(t) \left(1 - q_{AB}^{i}(t)\right)f_{A}^{i}(t), \qquad \text{(C2b)} \\ p_{B}^{i}(t+1) &= + p_{AB}^{i}(t)\mu_{A}(1 - \mu_{B}) \\ &+ p_{B}^{i}(t)(1 - \mu_{B})q_{A}^{i}(t) \\ &+ p_{A}^{i}(t)\mu_{A} \left(1 - q_{B}^{i}(t)\right) \\ &+ p_{S}^{i}(t) \left(1 - q_{AB}^{i}(t)\right)f_{B}^{i}(t). \qquad \text{(C2c)} \end{split}$$

The different $q_x^i(t)$ denote the probability of node *i* not being infected by disease *x* by any of the simplices it participates in. Considering again only contributions up to D = 2,

we have:

$$q_{A}^{i}(t) = \prod_{j \in \mathcal{V}} \left\{ 1 - a_{ij} \epsilon_{BA} \beta_{A} \left[p_{A}^{j}(t) + p_{AB}^{j}(t) \right] \right\} \prod_{j,l \in \mathcal{V}} \left[1 - a_{ijl} \epsilon_{BA} \beta_{A}^{\triangle} \left[p_{A}^{j}(t) + p_{AB}^{j}(t) \right] \left[p_{A}^{l}(t) + p_{AB}^{l}(t) \right] \right], \tag{C3a}$$

$$q_{B}^{i}(t) = \prod_{i \in \mathcal{V}} \left\{ 1 - a_{ij} \epsilon_{AB} \beta_{B} \left[p_{B}^{j}(t) + p_{AB}^{j}(t) \right] \right\} \prod_{i,l \in \mathcal{V}} \left[1 - a_{ijl} \epsilon_{AB} \beta_{B}^{\Delta} \left[p_{B}^{j}(t) + p_{AB}^{j}(t) \right] \left[p_{B}^{l}(t) + p_{AB}^{l}(t) \right] \right], \tag{C3b}$$

$$q_{AB}^{i}(t) = \prod_{j \in \mathcal{V}} \left\{ 1 - a_{ij} \left[\beta_{A} p_{A}^{j}(t) + \beta_{B} p_{B}^{j}(t) + \left[\beta_{A} (1 - \beta_{B}) + \beta_{B} (1 - \beta_{A}) + \beta_{A} \beta_{B} \right] p_{AB}^{j}(t) \right] \right\}$$

$$\times \prod_{i,l \in \mathcal{V}} \left\{ 1 - a_{ijl} \left[\beta_A^{\triangle} \left[p_A^j(t) p_A^l(t) + p_A^j(t) p_{AB}^l(t) + p_{AB}^j(t) p_A^l(t) \right] + \beta_B^{\triangle} \left[p_B^j(t) p_B^l(t) + p_B^j(t) p_{AB}^l(t) + p_{AB}^j(t) p_B^l(t) \right] \right\}$$

$$+\left[\beta_{A}^{\triangle}\left(1-\beta_{B}^{\triangle}\right)+\beta_{B}^{\triangle}\left(1-\beta_{A}^{\triangle}\right)+\beta_{A}^{\triangle}\beta_{B}^{\triangle}p_{AB}^{j}(t)p_{AB}^{l}(t)\right]\right]\right\}$$

$$= \prod_{j \in \mathcal{V}} \left\{ 1 - a_{ij} \left[\beta_A \left[p_A^j(t) + p_{AB}^j(t) \right] + \beta_B \left[p_B^j(t) + p_{AB}^j(t) \right] - \beta_A \beta_B \left[p_{AB}^j(t) \right] \right] \right\} \prod_{j,l \in \mathcal{V}} \left\{ 1 - a_{ijl} \left[\beta_A^{\triangle} \left[p_A^j(t) + p_{AB}^j(t) \right] + p_{AB}^j(t) \right] \right\} \prod_{j,l \in \mathcal{V}} \left\{ 1 - a_{ijl} \left[\beta_A^{\triangle} \left[p_A^j(t) + p_{AB}^j(t) \right] + p_{AB}^j(t) \right] \right\} \prod_{j,l \in \mathcal{V}} \left\{ 1 - a_{ijl} \left[\beta_A^{\triangle} \left[p_A^j(t) + p_{AB}^j(t) \right] + p_{AB}^j(t) \right] \right\} \prod_{j,l \in \mathcal{V}} \left\{ 1 - a_{ijl} \left[\beta_A^{\triangle} \left[p_A^j(t) + p_{AB}^j(t) \right] + p_{AB}^j(t) \right] \right\} \prod_{j,l \in \mathcal{V}} \left\{ 1 - a_{ijl} \left[\beta_A^{\triangle} \left[p_A^j(t) + p_{AB}^j(t) \right] + p_{AB}^j(t) \right] \right\} \prod_{j,l \in \mathcal{V}} \left\{ 1 - a_{ijl} \left[\beta_A^{\triangle} \left[p_A^j(t) + p_{AB}^j(t) \right] + p_{AB}^j(t) \right] \right\} \prod_{j,l \in \mathcal{V}} \left\{ 1 - a_{ijl} \left[\beta_A^{\triangle} \left[p_A^j(t) + p_{AB}^j(t) \right] + p_{AB}^j(t) \right] \right\} \prod_{j,l \in \mathcal{V}} \left\{ 1 - a_{ijl} \left[\beta_A^{\triangle} \left[p_A^j(t) + p_{AB}^j(t) \right] + p_{AB}^j(t) \right] \right\} \prod_{j,l \in \mathcal{V}} \left\{ 1 - a_{ijl} \left[\beta_A^{\triangle} \left[p_A^j(t) + p_{AB}^j(t) \right] + p_{AB}^j(t) \right] \right\} \prod_{j,l \in \mathcal{V}} \left\{ 1 - a_{ijl} \left[\beta_A^{\triangle} \left[p_A^j(t) + p_{AB}^j(t) \right] + p_{AB}^j(t) \right] \right\} \prod_{j,l \in \mathcal{V}} \left\{ 1 - a_{ijl} \left[\beta_A^j(t) + p_{AB}^j(t) \right] \right\} \prod_{j,l \in \mathcal{V}} \left\{ 1 - a_{ijl} \left[\beta_A^j(t) + p_{AB}^j(t) \right] \right\} \prod_{j,l \in \mathcal{V}} \left\{ 1 - a_{ijl} \left[\beta_A^j(t) + p_{AB}^j(t) \right] \right\} \prod_{j,l \in \mathcal{V}} \left\{ 1 - a_{ijl} \left[\beta_A^j(t) + p_{AB}^j(t) \right] \right\} \prod_{j,l \in \mathcal{V}} \left\{ 1 - a_{ijl} \left[\beta_A^j(t) + p_{AB}^j(t) \right] \right\} \prod_{j,l \in \mathcal{V}} \left\{ 1 - a_{ijl} \left[\beta_A^j(t) + p_{AB}^j(t) \right] \right\} \prod_{j,l \in \mathcal{V}} \left\{ 1 - a_{ijl} \left[\beta_A^j(t) + p_{AB}^j(t) \right] \right\} \prod_{j,l \in \mathcal{V}} \left\{ 1 - a_{ijl} \left[\beta_A^j(t) + p_{AB}^j(t) \right] \right\} \prod_{j,l \in \mathcal{V}} \left\{ 1 - a_{ijl} \left[\beta_A^j(t) + p_{AB}^j(t) \right] \right\} \prod_{j,l \in \mathcal{V}} \left\{ 1 - a_{ijl} \left[\beta_A^j(t) + p_{AB}^j(t) \right] \right\} \prod_{j,l \in \mathcal{V}} \left\{ 1 - a_{ijl} \left[\beta_A^j(t) + p_{AB}^j(t) \right] \right\} \prod_{j,l \in \mathcal{V}} \left\{ 1 - a_{ijl} \left[\beta_A^j(t) + p_{AB}^j(t) \right] \right\} \prod_{j,l \in \mathcal{V}} \left\{ 1 - a_{ijl} \left[\beta_A^j(t) + p_{AB}^j(t) \right] \right\} \prod_{j,l \in \mathcal{V}} \left\{ 1 - a_{ijl} \left[\beta_A^j(t) + p_{AB}^j(t) \right] \right\} \prod_{j,l \in \mathcal{V}} \left\{ 1 - a_{ijl} \left[\beta_A^j(t) + p_{AB}^j(t) \right] \right\} \prod_{j,l \in \mathcal{V}} \left\{ 1 - a_{ijl} \left[\beta_A^j(t) + p_{AB}^j(t) \right] \right\} \prod_{j,l \in \mathcal{V}} \left\{$$

$$\times \left[p_{A}^{l}(t) + p_{AB}^{l}(t) \right] + \beta_{B}^{\triangle} \left[p_{B}^{j}(t) + p_{AB}^{j}(t) \right] \left[p_{B}^{l}(t) + p_{AB}^{l}(t) \right] - \beta_{A}^{\triangle} \beta_{B}^{\triangle} p_{AB}^{j}(t) p_{AB}^{l}(t) \right], \tag{C3c}$$

where the first product of each equation accounts for the contagion through the links of the simplicial complex \mathcal{K} . These links are fully specified by means of the standard adjacency matrix $\{a_{ij}\}$, whose elements $a_{ij}=0,1$ denote the absence or presence of a link (i,j). Similarly, the second product accounts for the contagion of i through the 2-simplices of \mathcal{K} (triangles), which are analogously specified by the elements of the adjacency tensor $\{a_{ijl}\}$. This tensor is the three-dimensional version of the adjacency matrix, in which a nonzero element denotes the presence of a 2-simplex (i,j,l).

Finally, the factors $f_A^i(t)$ and $f_B^i(t)$ in Eq. (C2) denote the probability of transitioning from state S to one of the states A or B when exposed simultaneously to both pathogens. Assuming an equal probability for both diseases [37], we can write:

$$f_A^i(t) = \frac{\bar{q}_A^i(t)(1 - 0.5\bar{q}_B^i(t))}{\bar{q}_A^i(t)(1 - 0.5\bar{q}_B^i(t)) + \bar{q}_B^i(t)(1 - 0.5\bar{q}_A^i(t))}, \quad (C4a)$$

$$f_B^i(t) = \frac{\bar{q}_B^i(t)(1 - 0.5\bar{q}_A^i(t))}{\bar{q}_A^i(t)(1 - 0.5\bar{q}_B^i(t)) + \bar{q}_B^i(t)(1 - 0.5\bar{q}_A^i(t))}, \quad (C4b)$$

where $\bar{q}_A^i(t)$ and $\bar{q}_B^i(t)$ correspond to $1 - q_A^i(t)$ and $1 - q_B^i(t)$, as given by Eq. (C3), after setting $\epsilon_{AB} = \epsilon_{BA} = 1$.

APPENDIX D: CASE OF DIFFERENT RECOVERY RATES: $\mu_A \neq \mu_B$

In the main text we assumed identical recovery rates. Here, we remove this constraint and allow them to be potentially different, so that $\mu_A \neq \mu_B$. By rescaling all equations by μ_A (instead of μ), we have the following—instead of Eq. (A1):

$$\dot{\rho}_{A} = -\rho_{A} + \lambda_{A}\rho_{S}(\rho_{A} + \rho_{AB}) + \lambda_{A}^{\triangle}\rho_{S}(\rho_{A} + \rho_{AB})^{2}$$

$$+ \frac{\mu_{B}}{\mu_{A}}\rho_{AB} - \epsilon_{AB}\lambda_{B}\frac{\mu_{B}}{\mu_{A}}\rho_{A}(\rho_{B} + \rho_{AB}), \qquad (D1a)$$

$$\dot{\rho}_{B} = -\frac{\mu_{B}}{\mu_{A}}\rho_{B} + \lambda_{B}\frac{\mu_{B}}{\mu_{A}}\rho_{S}(\rho_{B} + \rho_{AB})$$

$$+ 1\rho_{AB} - \lambda_{A}\rho_{B}(\rho_{A} + \rho_{AB}) - \lambda_{A}^{\triangle}\rho_{B}(\rho_{A} + \rho_{AB})^{2}, \qquad (D1b)$$

$$\dot{\rho}_{AB} = -\left(1 + \frac{\mu_B}{\mu_A}\right) \rho_{AB} + \epsilon_{AB} \lambda_B \frac{\mu_B}{\mu_A} \rho_A (\rho_B + \rho_{AB})$$

$$+ \lambda_A \rho_B (\rho_A + \rho_{AB}) + \lambda_A^{\triangle} \rho_B (\rho_A + \rho_{AB})^2$$
 (D1c)

which, introducing the total densities, becomes

$$\dot{\rho}_{A_{\text{tot}}} = = \left(-\rho_A - \rho_{AB}\right) + \lambda_A \rho_{A_{\text{tot}}} \left[1 - \rho_{B_{\text{tot}}} - \rho_A + \rho_B\right] + \lambda_A^{\triangle} \rho_{A_{\text{tot}}}^2 \left[1 - \rho_{B_{\text{tot}}} - \rho_A + \rho_B\right], \tag{D2a}$$

$$\dot{\rho}_{B_{\text{tot}}} = (-\rho_B - \rho_{AB}) \frac{\mu_B}{\mu_A} + \lambda_B \frac{\mu_B}{\mu_A} \rho_{B_{\text{tot}}} \left[1 - \rho_{A_{\text{tot}}} - \rho_B + \epsilon_{AB} \rho_A \right], \quad (D2b)$$

$$\dot{\rho}_{AB} = -\left(1 + \frac{\mu_B}{\mu_A}\right) \rho_{AB} + \epsilon_{AB} \lambda_B \frac{\mu_B}{\mu_A} \rho_A \rho_{B_{\text{tot}}}$$

$$+ \lambda_A \rho_B \rho_{A_{\text{tot}}} + \lambda_A^{\triangle} \rho_B \rho_{A_{\text{tot}}}^2, \qquad (D2c)$$

and then

$$\rho_{A_{\text{tot}}} = -\rho_{A_{\text{tot}}} + \lambda_A \rho_{A_{\text{tot}}} [1 - \rho_{A_{\text{tot}}}] + \lambda_A^{\triangle} \rho_{A_{\text{tot}}}^2 [1 - \rho_{A_{\text{tot}}}],$$
(D3a)

$$\dot{\rho}_{B_{\text{tot}}} = -\rho_{B_{\text{tot}}} \frac{\mu_B}{\mu_A} + \lambda_B \frac{\mu_B}{\mu_A} \rho_{B_{\text{tot}}} \left[1 - \rho_{A_{\text{tot}}} - \rho_{B_{\text{tot}}} \right]$$

$$+ \rho_{AB} + \epsilon_{AB} \left(\rho_{A_{\text{tot}}} - \rho_{AB} \right) , \tag{D3b}$$

$$\dot{\rho}_{AB} = -\left(1 + \frac{\mu_B}{\mu_A}\right)\rho_{AB} + \epsilon_{AB}\lambda_B \frac{\mu_B}{\mu_A}(\rho_{A_{\text{tot}}} - \rho_{AB})\rho_{B_{\text{tot}}}$$

$$+ \lambda_A(\rho_{B_{\text{tot}}} - \rho_{AB})\rho_{A_{\text{tot}}} + \lambda_A^{\triangle}(\rho_{B_{\text{tot}}} - \rho_{AB})\rho_{A_{\text{tot}}}^2$$
 (D3c)

which, compared to the case of identical recovery rates, contain the additional $\frac{\mu_B}{\mu_A}$ factors. We denote the dimensionless

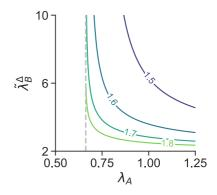


FIG. 6. Effective triangle infectivity $\tilde{\lambda}_B^{\triangle}$ of simple contagion B as a function of λ_A , for several values of the interaction ϵ_{AB} (indicated on the curves). The dashed gray curve indicates the value λ_A^c , where diverge $\tilde{\lambda}_B^{\triangle}$ diverges.

ratio $\delta = \frac{\mu_B}{\mu_A}$, and refactor the equations as

$$\dot{\rho}_{A_{\text{tot}}} = \rho_{A_{\text{tot}}} \left[-1 + \lambda_A \left(1 - \rho_{A_{\text{tot}}} \right) + \lambda_A^{\triangle} \rho_{A_{\text{tot}}} \left(1 - \rho_{A_{\text{tot}}} \right) \right], \quad \text{(D4a)}$$

$$\dot{\rho}_{B_{\text{tot}}} = \rho_{B_{\text{tot}}} \delta \left[-1 + \lambda_B \left(1 - \rho_{B_{\text{tot}}} \right) + \lambda_B (\epsilon_{AB} - 1) \left(\rho_{A_{\text{tot}}} - \rho_{AB} \right) \right], \quad \text{(D4b)}$$

$$\begin{split} \dot{\rho}_{AB} &= -(1+\delta)\rho_{AB} + \epsilon_{AB}\lambda_B\delta\big(\rho_{A_{\text{tot}}} - \rho_{AB}\big)\rho_{B_{\text{tot}}} \\ &+ \lambda_A\big(\rho_{B_{\text{tot}}} - \rho_{AB}\big)\rho_{A_{\text{tot}}} + \lambda_A^2\big(\rho_{B_{\text{tot}}} - \rho_{AB}\big)\rho_{A_{\text{tot}}}^2. \end{split} \tag{D4c}$$

So, the equation for $\rho_{A_{\text{tot}}}$ (simplagion) is unchanged, as expected. For $\rho_{B_{\text{tot}}}$, we notice a temporal rescaling by a factor δ , but the implicit solution is unchanged,

$$\rho_{B_{\text{tot}}}^{*,\pm} = 1 - \frac{1}{\lambda_{B}} + \left(\rho_{A_{\text{tot}}}^{*,\pm} - \rho_{AB}^{*,\pm}\right) (\epsilon_{AB} - 1). \tag{D5}$$

We can consider two limits where the timescales for A and B are of different orders. First, in the limit $\delta \ll 1$, which means that B heals much slower than A, $\dot{\rho}_{B_{\text{tot}}} \approx 0$, that is process B is quasistatic compared to the timescale of process A. Thus, $\rho_{A_{\text{tot}}}$ converges fast to its NESS and $\rho_{B_{\text{tot}}}$ is driven by that NESS. Second, in the limit $\delta \gg 1$, when B heals much faster than A, it is the opposite. It is possible then to rescale time by δ to see that process A now appears quasistatic compared to the timescale of B. So, $\rho_{B_{\text{tot}}}$ converges fast to its NESS which is in fact adiabatically moving toward its asymptotic NESS, driven by $\rho_{A_{\text{tot}}}$ that slowly converges to its own NESS.

APPENDIX E: EFFECTIVE FORMALISM

Equation (3a) can be rewritten using an effective simplicial infectivity $\tilde{\lambda}_B^{\Delta}$ defined in Eq. (9). We show this quantity as a function of the infectivities λ_A and ϵ_{AB} in Fig. 6.

APPENDIX F: TEMPORAL PROPERTIES

In Fig. 5, we show how the temporal evolution of a simple contagion B is affected by the initial conditions of the (hidden) simplicial driver A. In Fig. 7, we plot those same curves together with the temporal evolution of the driver process A.

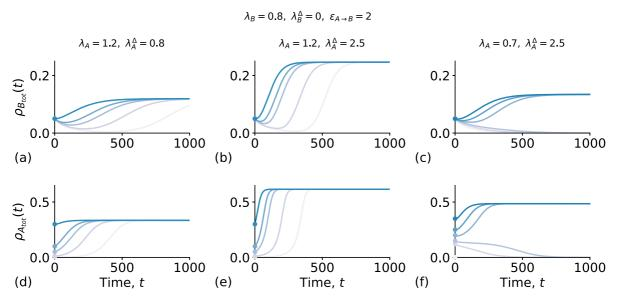


FIG. 7. The temporal evolution of the simple contagion B is affected by the initial conditions of the hidden driver process A. As for Fig. 5 of the main text, we show $\rho_{B_{tot}}$ over time (a)–(c), but together with the temporal dynamics of the driver process, as given by $\rho_{A_{tot}}$ (d)–(f). In (a), (d) a simple driver process is used ($\lambda_A^{\triangle} = 0.8$), while in (b), (e) and (c), (f) the driver process A is truly simplicial ($\lambda_A^{\triangle} = 2.5$). The process A is placed either in the endemic region, $\lambda_A = 1.2$ [(a), (d) and (b), (e)] or in the bistable region ($\lambda_A = 0.7$). Different curves correspond to different initial conditions of the driver process, $\rho_A(0)$. The other parameters are set to $\lambda_B = 0.8$, $\lambda_B^{\triangle} = 0$, and $\epsilon_{AB} = 2$.

- D. J. Daley and D. G. Kendall, Epidemics and rumours, Nature (London) 204, 1118 (1964).
- [2] R. Pastor-Satorras and A. Vespignani, Epidemic Spreading in Scale-Free Networks, Phys. Rev. Lett. **86**, 3200 (2001).
- [3] E. Rogers, *Diffusion of Innovations*, 5th ed. (Free Press, New York, 2003).
- [4] A. Barrat, M. Barthélemy, and A. Vespignani, *Dynamical Processes on Complex Networks* (Cambridge University Press, Cambridge, 2008).
- [5] A. Vespignani, Modelling dynamical processes in complex socio-technical systems, Nat. Phys. 8, 32 (2012).
- [6] R. Pastor-Satorras, C. Castellano, P. Van Mieghem, and A. Vespignani, Epidemic processes in complex networks, Rev. Mod. Phys. 87, 925 (2015).
- [7] J. Sanz, C.-Y. Xia, S. Meloni, and Y. Moreno, Dynamics of Interacting Diseases, Phys. Rev. X 4, 041005 (2014).
- [8] W. Wang, Q.-H. Liu, J. Liang, Y. Hu, and T. Zhou, Coevolution spreading in complex networks, Phys. Rep. **820**, 1 (2019).
- [9] J.-A. Røttingen, D. W. Cameron, and G. P. Garnett, A systematic review of the epidemiologie interactions between classic sexually transmitted diseases and hiv: How much really is known?, Sex. Transm. Dis. 28, 579 (2001).
- [10] W. Cai, L. Chen, F. Ghanbarnejad, and P. Grassberger, Avalanche outbreaks emerging in cooperative contagions, Nat. Phys. 11, 936 (2015).
- [11] L. Chen, F. Ghanbarnejad, and D. Brockmann, Fundamental properties of cooperative contagion processes, New J. Phys. 19, 103041 (2017).

- [12] P.-B. Cui, F. Colaiori, C. Castellano *et al.*, Mutually cooperative epidemics on power-law networks, Phys. Rev. E 96, 022301 (2017).
- [13] B. Karrer and M. E. Newman, Competing epidemics on complex networks, Phys. Rev. E 84, 036106 (2011).
- [14] C. Poletto, S. Meloni, A. Van Metre, V. Colizza, Y. Moreno, and A. Vespignani, Characterising two-pathogen competition in spatially structured environments, Sci. Rep. 5, 7895 (2015).
- [15] W. Li, X. Xue, L. Pan, T. Lin, and W. Wang, Competing spreading dynamics in simplicial complex, Appl. Math. Comput. 412, 126595 (2022).
- [16] L. Hébert-Dufresne, S. V. Scarpino, and J.-G. Young, Macroscopic patterns of interacting contagions are indistinguishable from social reinforcement, Nat. Phys. 16, 426 (2020).
- [17] D. Centola and M. Macy, Complex contagions and the weakness of long ties, Am. J. Sociol. 113, 702 (2007).
- [18] S. Funk, M. Salathé, and V. Jansen, Modelling the influence of human behaviour on the spread of infectious diseases: A review, J. R. Soc. Interface 7, 1247 (2010).
- [19] N. Perra, D. Balcan, B. Gonçalves, and A. Vespignani, Towards a characterization of behavior-disease models, PLoS ONE 6, e23084 (2011).
- [20] C. Granell, S. Gómez, and A. Arenas, Dynamical Interplay between Awareness and Epidemic Spreading in Multiplex Networks, Phys. Rev. Lett. 111, 128701 (2013).
- [21] S. V. Scarpino, A. Allard, and L. Hébert-Dufresne, The effect of a prudent adaptive behaviour on disease transmission, Nat. Phys. 12, 1042 (2016).

- [22] N. Perra, Non-pharmaceutical interventions during the covid-19 pandemic: A review, Phys. Rep. 913, 1 (2021).
- [23] I. Iacopini, G. Petri, A. Barrat, and V. Latora, Simplicial models of social contagion, Nat. Commun. 10, 2485 (2019).
- [24] F. Battiston, G. Cencetti, I. Iacopini, V. Latora, M. Lucas, A. Patania, J.-G. Young, and G. Petri, Networks beyond pairwise interactions: Structure and dynamics, Phys. Rep. 874, 1 (2020).
- [25] A. Barrat, G. Ferraz de Arruda, I. Iacopini, and Y. Moreno, Social contagion on higher-order structures, in *Higher-Order Systems* (Springer, Cham, 2022), pp. 329–346.
- [26] N. W. Landry and J. G. Restrepo, The effect of heterogeneity on hypergraph contagion models, Chaos 30, 103117 (2020).
- [27] G. Ferraz de Arruda, M. Tizzani, and Y. Moreno, Phase transitions and stability of dynamical processes on hypergraphs, Commun. Phys. **4**, 24 (2021).
- [28] J. T. Matamalas, S. Gómez, and A. Arenas, Abrupt phase transition of epidemic spreading in simplicial complexes, Phys. Rev. Res. **2**, 012049(R) (2020).
- [29] G. St-Onge, I. Iacopini, V. Latora, A. Barrat, G. Petri, A. Allard, and L. Hébert-Dufresne, Influential groups for seeding and sustaining nonlinear contagion in heterogeneous hypergraphs, Commun. Phys. 5, 25 (2022).
- [30] P. C. Ventura, Y. Moreno, and F. A. Rodrigues, Role of time scale in the spreading of asymmetrically interacting diseases, Phys. Rev. Res. 3, 013146 (2021).
- [31] R. Lambiotte, M. Rosvall, and I. Scholtes, From networks to optimal higher-order models of complex systems, Nat. Phys. **15**, 313 (2019).
- [32] C. Bick, E. Gross, H. A. Harrington, and M. T. Schaub, What are higher-order networks? arXiv:2104.11329.
- [33] F. Battiston, E. Amico, A. Barrat, G. Bianconi, G. Ferraz de Arruda, B. Franceschiello, I. Iacopini, S. Kéfi, V. Latora, Y. Moreno, M. Murray, T. Peixoto, F. Vaccarino, and G. Petri,

- The physics of higher-order interactions in complex systems, Nat. Phys. 17, 1093 (2021).
- [34] L. Torres, A. S. Blevins, D. Bassett, and T. Eliassi-Rad, The why, how, and when of representations for complex systems, SIAM Rev. 63, 435 (2021).
- [35] I. Kiss, J. Miller, and P. Simon, Mathematics of Epidemics on Networks: From Exact to Approximate Models, Interdisciplinary Applied Mathematics (Springer International Publishing, Cham, 2017).
- [36] S. Gómez, A. Arenas, J. Borge-Holthoefer, S. Meloni, and Y. Moreno, Discrete-time markov chain approach to contact-based disease spreading in complex networks, Europhys. Lett. 89, 38009 (2010).
- [37] D. Soriano-Paños, F. Ghanbarnejad, S. Meloni, and J. Gómez-Gardeñes, Markovian approach to tackle the interaction of simultaneous diseases, Phys. Rev. E **100**, 062308 (2019).
- [38] J. Gómez-Gardenes, L. Lotero, S. Taraskin, and F. Pérez-Reche, Explosive contagion in networks, Sci. Rep. 6, 19767 (2016).
- [39] C. Kuehn and C. Bick, A universal route to explosive phenomena, Sci. Adv. 7, eabe3824 (2021).
- [40] P. Khanra and P. Pal, Explosive synchronization in multilayer networks through partial adaptation, Chaos Solit. Fractals **143**, 110621 (2021).
- [41] T. Brett, M. Ajelli, Q.-H. Liu, M. G. Krauland, J. J. Grefenstette, W. G. van Panhuis, A. Vespignani, J. M. Drake, and P. Rohani, Detecting critical slowing down in high-dimensional epidemiological systems, PLoS Comput. Biol. 16, e1007679 (2020).
- [42] T. P. Peixoto, Network Reconstruction and Community Detection from Dynamics, Phys. Rev. Lett. 123, 128301 (2019).
- [43] https://github.com/iaciac/interacting-simplagions.
- [44] W. R. Inc., Mathematica, Version 13.3.0.0, champaign, IL, 2022.