Glass transition and random walks on complex energy landscapes

Andrea Baronchelli, ¹ Alain Barrat, ^{2,3} and Romualdo Pastor-Satorras ¹

¹Departament de Física i Enginyeria Nuclear, Universitat Politècnica de Catalunya, Campus Nord B4, 08034 Barcelona, Spain

²Centre de Physique Théorique (CNRS UMR 6207), Luminy, 13288 Marseille Cedex 9, France

³Complex Networks Lagrange Laboratory, Institute for Scientific Interchange (ISI), 10133 Torino, Italy

(Received 30 April 2009; published 19 August 2009)

We present a simple mathematical model of glassy dynamics seen as a random walk in a directed weighted network of minima taken as a representation of the energy landscape. Our approach gives a broader perspective to previous studies focusing on particular examples of energy landscapes obtained by sampling energy minima and saddles of small systems. We point out how the relation between the energies of the minima and their number of neighbors should be studied in connection with the network's global topology and show how the tools developed in complex network theory can be put to use in this context.

DOI: 10.1103/PhysRevE.80.020102 PACS number(s): 05.40.Fb, 64.70.Q-, 89.75.Hc

The physics of glassy systems, the glass transition, and the slow dynamics ensuing at low temperatures have been the subject of a large interest in the past decades [1]. In particular, special attention has been devoted to the dynamics of a glassy system inside its configuration space: the idea is to understand glassy dynamics in terms of the exploration of a complex rugged energy landscape in which the large number of metastable states limits the ability of the system to equilibrate. In the picture of an energy landscape partitioned into basins of attraction of local minima ("traps"), the dynamics of the system is separated into harmonic vibrations inside traps and jumps between minima [2]. Several models of dynamical evolution through jumps between traps have been proposed and studied in order to reproduce the phenomenology of the glass transition, pointing out various ingredients of the ensuing slow dynamics [3]. Moreover, several works have mapped the energy landscape of small systems and studied the dynamics through a master equation for the time evolution of the probability to be in each minimum. The considered systems range from clusters of Lennard-Jones atoms to proteins or heteropolymers [2,4,5]. Studies have also investigated, among other issues, the detailed structure of the potential-energy landscape, the substructure of minima, and the properties of energy barriers between minima in relation with the dynamics both in real space and in the energy landscape [6].

The success of these approaches has recently brought about a number of studies focusing on the topology of the network defined by considering the minima as nodes and the possibility of a jump between two minima as a (weighted directed) link. The small-world character of these networks has been pointed out [7], as well as a strong heterogeneity in the number of links of each node (its degree). Scale-free distributions have been observed and linked to scale-free distributions of the areas of the basins of attraction [8–10]. Further investigations of various energy landscapes (of Lennard-Jones atoms, proteins, spin glasses) have used complex network analysis tools [4,5,10–12]. For instance, some works have exposed a logarithmic dependence of the energy of a minimum on its degree or energy barriers increasing as a (small) power of the degree of a node [5,8,10]. However, the relation between the energy and the degree of a minimum has never been systematically investigated. Moreover, no systematic study of the connection between the network of minima and the glassy dynamics has been performed since the studies cited above are limited to small size systems.

Here we make an important first step to fill this gap by putting forward a simple mathematical model of a network of minima through a generalization of Bouchaud's trap model [3]. This framework allows us to use the wide body of knowledge developed recently on dynamical phenomena in complex networks [13] to study the dynamics in a complex energy landscape as a random walk in a directed weighted complex network. The corresponding heterogeneous meanfield (HMF) theory [14] highlights the connection between network properties and dynamics and shows in particular that the relationship between energy and degree of the minima is a crucial ingredient for the existence of a transition and the subsequent glassy phenomenology. This approach sheds light on the scale-free structures and logarithmic relations between degrees and energies and should stimulate more systematic investigations on this issue. It also puts previous studies of the dynamics in a network of minima obtained empirically in a broader perspective.

We consider the well-known traps model of phase space consisting in N traps, $i=1,\ldots,N$, of random depths E_i extracted from a distribution $\rho(E)$ [3]. The dynamics is given by random jumps between traps: the system, at temperature $T=1/\beta$, remains in a trap for a time $\tau_0 \exp(\beta E)$ (where τ_0 is a microscopic time scale that we can set equal to 1) and then jumps to a new randomly chosen trap; all traps are connected to each other, in a fully connected topology. Here we consider instead the more realistic case in which the traps form a network: each trap i has depth E_i and number of neighbors k_i . The system pictured as a random walker in this network escapes from a trap of depth E_i toward one of the k_i neighboring traps of depth E_i with a rate $r_{i\rightarrow i}$, which is a priori a function of both E_i and E_j . Possible rates include Metropolis $(1/k_i)\min(1,e^{\beta(E_j-E_i)})$ or Glauber $k_i^{-1}/(1+e^{-\beta(E_j-E_i)})$ ones [15]. For simplicity, we will stick here to the original definition of rates depending only on the initial trap, i.e., $r_{i\rightarrow i}$ $=e^{-\beta E_i}/k_i$.

In the fully connected trap model, all traps are equiprobable after a jump so that the probability for the system to be in a trap of depth E is simply $\rho(E)$, and the average time

spent in a trap is $\langle \tau \rangle = \int \rho(E) e^{\beta E} dE$. Thus, a transition occurs between a high-temperature phase in which $\langle \tau \rangle$ is finite and a low-temperature phase with diverging $\langle \tau \rangle$ if and only if $\rho(E)$ is of the form $\exp(-\beta_0 E)$ at large E (else the transition temperature is either 0 or ∞) [3]; the distribution of trapping times is then $P(\tau) \sim \tau^{-1-T/T_0}$. Let us see how this translates when the network of minima is not fully connected. It is convenient to divide the nodes in degree classes, as usual in the HMF theory [14]. We further assume that the depth of a minimum and its degree are related: $E_i = f(k_i)$, where the function f(k) does not depend on i and is a characteristic of the model. The time spent in a trap of degree k is then τ_k $=e^{\beta f(k)}$, and the transition rate $r_{i\rightarrow j}$ between two traps can be written as a function of the end points' degrees k_i and k_i . It is important to recall that, in the steady state, the probability for a random walker to find itself on a node of degree k is $kP(k)/\langle k \rangle$, where P(k) is the degree distribution of the network and $\langle k \rangle$ is the average degree [16]. The average rest time before a hop is therefore

$$\langle \tau \rangle = \langle k \rangle^{-1} \sum_{k} k P(k) e^{\beta f(k)}.$$
 (1)

It is then clear that the presence of a finite transition temperature at which $\langle \tau \rangle$ becomes infinite results from an interplay between the topology of the underlying network and the relation between traps' depth and degree. For instance, for a scale free distribution $P(k) \sim k^{-\gamma}$, a finite transition temperature is obtained if and only if f(k) is of the form $E_0 \log(k)$: $\langle \tau \rangle$ is then finite (in an infinite system) for $T > T_c \equiv E_0 / (\gamma - 2)$ and infinite for $T \le T_c$. For P(k) behaving instead as $e^{-ak^{\alpha}}$, f(k) has to be of the form $E_0 k^{\alpha}$ for a transition to occur. Thus, although important, the study of the topology of the network of minima is not enough to understand the dynamical properties of the system, and more attention should be paid to the energy/connectivity relation.

To gain further insight into the dynamics of the system we can write the rate equation for the probability $\rho_k(t)$ that a given vertex of degree k hosts the random walker at physical time t. Since the walker escapes a trap with rate per unit time $r_k = 1/\tau_k$, we have

$$\frac{\partial \rho_k(t)}{\partial t} = -r_k \rho_k(t) + k \sum_{k'} P(k'|k) r(k' \to k) \rho_{k'}(t), \qquad (2)$$

where P(k'|k) is the conditional probability that a random neighbor of a node of degree k has degree k'. In the steady state, $\partial_t \rho_k(t) = 0$, the solution of Eq. (2) for any correlation pattern P(k'|k) is $r_k \rho_k \sim k$ [16], and the normalized equilibrium distribution reads

$$\rho_k^{eq} = \frac{k\tau_k}{N\langle k\tau_k \rangle}. (3)$$

Note that the probability for the random walker to be in *any* vertex of degree k is then $P_{eq}(k) = NP(k) \rho_k^{eq}$. Since $\langle k \tau_k \rangle = \sum_k k P(k) e^{\beta f(k)}$, the conclusion is the same as before: a normalizable equilibrium distribution exists indeed if and only if $\langle k \tau_k \rangle < \infty$, and the presence of a transition at a finite temperature T_c is determined by the interplay between P(k) and f(k).

In any finite system, the distribution $P_{eq}(k)$ exists, and the

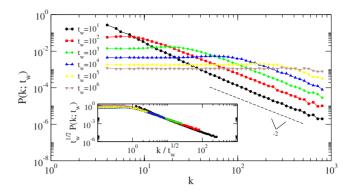


FIG. 1. (Color online) Evolution of $P(k;t_w)$ for an uncorrelated scale-free network. Here $N=10^6(k_c=10^3)$, $\gamma=3$, and $\beta E_0=2$ so that $P(k;t_w)\sim k^{-2}$ at short times and $P_{eq}(k)\sim k^0$. Inset: $t_w^{1/2}P(k;t_w)$ vs $k/t_w^{1/2}$ for $t_w< t_{eq}\sim 10^6$.

probability that the random walker is in a node of degree k at time t_w , $P(k;t_w)=NP(k)\rho_k(t_w)$, converges to $P_{eq}(k)$ after an equilibration time. It is interesting to study this evolution in the low-temperature regime when it exists. Let us consider the case of a scale-free network with $P(k) \sim k^{-\gamma}$ and f(k) $=E_0 \log(k)$, i.e., $\tau_k = k^{\beta E_0}$. In numerical experiments, the walker explores an underlying network generated according to the uncorrelated configuration model (UCM) [17], and spends in each node of degree k an amount of time extracted from the distribution $P(\tau_k) = \exp(-t/\tau_k)/\tau_k$. Figure 1 shows how $P(k;t_w)$ evolves from the distribution $kP(k)/\langle k \rangle$ at short times, equal to the degree distribution of a node reached after a random jump, to $P_{eq}(k) \sim k^{1+\beta E_0-\gamma}$ [cf. Eq. (3)] at long times: the small degree region equilibrates first, and a progressive equilibration of larger and larger degree regions takes place at larger times. Small degrees correspond in fact to shallow minima, which take less time to explore, while large degree nodes are deep traps which take longer to equilibrate [18]. At time t_w , one can therefore consider that the nodes of degree smaller than a certain k_w are "at equilibrium," while the larger nodes are not. Considering that the total time t_w is the sum of the trapping times of the visited nodes, which is dominated by the longest one $k_w^{\beta E_0}$, we obtain $k_w \sim t_w^{1/(\beta E_0)}$. Figure 1 shows indeed that the whole nonequilibrium distribution can be cast into the scaling form [19]

$$P(k;t_w) = t_w^{-1/(\beta E_0)} F(k/t_w^{1/(\beta E_0)}), \tag{4}$$

where F is a scaling function such that $F(x) \sim x^{1+\beta E_0-\gamma}$ at small x and $F(x) \sim x^{1-\gamma}$ at large x. This evolution takes place until the largest nodes, of degree k_c , equilibrate. For instance, for the UCM, $k_c \sim N^{1/2}$ so that the equilibration time is $t_{eq} \sim k_c^{\beta E_0} \sim N^{\beta E_0/2}$.

The evolution of $P(k;t_w)$ at low temperature corresponds to the aging dynamics of the system, which is exploring deeper and deeper traps. This dynamics is also customarily investigated through a two-time correlation function $C(t_w+t,t_w)$ between the states of the system at times t_w and t_w+t defined as the average probability that a particle has not changed trap between t_w and t_w+t [3]: this amounts to considering that the correlation is 1 within one trap and 0 be-

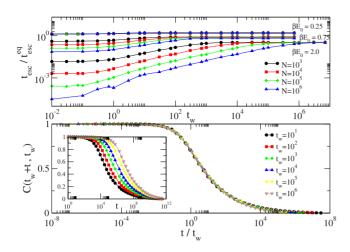


FIG. 2. (Color online) Top: average escape time $t_{esc}(t_w)$ divided by the large time prediction Eq. (7) for various N and β . Bottom: $C(t_w+t,t_w)$ vs t/t_w for an uncorrelated scale-free network of $N=10^6$ minima. Here $\gamma=3$ and $\beta E_0=4$. Inset: C vs t.

tween distinct traps. The probability that a walker remains in trap i a time larger than t is simply given by $\exp(-t/\tau_i)$ so that

$$C(t_w + t, t_w) = \int dk P(k; t_w) e^{-t/\tau_k}, \qquad (5)$$

where we have used the continuous degree approximation, replacing discrete sums over k by integrals. For scale-free networks, using scaling form (4), it is then straightforward to obtain that the correlation function obeys the so-called "simple" aging $C(t_w+t,t_w)=g(t/t_w)$, as in the original trap model [3] (Fig. 2).

Aging properties of the system can be measured also through the average time $t_{esc}(t_w)$ required by the random walker to escape from the node it occupies at time t_w . In other words we define $t_{esc} = \langle t' \rangle - t_w$, where $t' > t_w$ is the time of the first jump performed by the walker after t_w , which gives $t_{esc}(t_w) = \int dk \, \tau_k P(k; t_w)$. For small t_w with respect to the equilibration time, t_{esc} is growing due to the evolution of $P(k; t_w)$. At long enough times, in any finite system, $\rho_k(t_w) \rightarrow \rho_k^{eq}$ so that

$$t_{esc}(t_w \to \infty) = \int dk \frac{kP(k)e^{2\beta f(k)}}{\langle k\tau_k \rangle}.$$
 (6)

Interestingly, this formula shows that, whenever P(k) and f(k) are such that a finite transition temperature T_c exists, $t_{esc}(t_w \rightarrow \infty)$ actually diverges at $2T_c$. The existence of a diverging time scale at $2T_c$ was in fact already noted in the original mean-field trap model.

We can also consider how t_{esc} diverges with the system size depending on temperature. For instance, with $P(k) \sim k^{-\gamma}$ and $f(k) = E_0 \log(k)$, we have $t_{esc}(t_w \to \infty) \equiv t_{esc}^{eq} = \langle k^{1+2\beta E_0} \rangle / \langle k^{1+\beta E_0} \rangle$. Thus, for UCM networks with $k_c \sim N^{1/2}$, we obtain [20]

$$t_{esc}^{eq} \simeq \begin{cases} N^{\beta E_0/2} & \text{if} \quad \beta E_0 > \gamma - 2\\ \frac{N^{\beta E_0/2}}{\ln N} & \text{if} \quad \beta E_0 = \gamma - 2\\ N^{(2+2\beta E_0 - \gamma)/2} & \text{if} \quad \frac{\gamma - 2}{2} < \beta E_0 < \gamma - 2\\ \ln N & \text{if} \quad \beta E_0 = \frac{\gamma - 2}{2}\\ \text{const} & \text{if} \quad \beta E_0 < \frac{\gamma - 2}{2}. \end{cases}$$

$$(7)$$

Figure 2 displays a numerical check of these predictions. For an exponential degree distribution $P(k) \sim e^{-k/m}$, with $f(k) = E_0 k/m$, we obtain analogously $t_{esc}^{eq} = \langle ke^{2\beta E_0 k/m} \rangle / \langle ke^{\beta E_0 k/m} \rangle$, and considering that $k_c \sim m \ln N$ we obtain $t_{esc}^{eq} = N^{\beta E_0}$ if $\beta E_0 > 1$, $t_{esc}^{eq} = N^{2\beta E_0 - 1} / \ln N$ if $\beta E_0 = 1$, $t_{esc}^{eq} = N^{2\beta E_0 - 1}$ if $1/2 < \beta E_0 < 1$, $t_{esc}^{eq} = \ln N$ if $\beta E_0 = 1/2$, $t_{esc}^{eq} = \cosh$ if $\beta E_0 < 1/2$.

We finally turn to the investigation of a quantity of particular relevance in random walks on networks, namely, the mean first passage time (MFPT) [16]. Since the way in which the phase space is explored is crucial for the dynamical properties of the system, it is also interesting in the present context to measure the MPFT averaged over random origin-destination pairs, $\langle t_{MFPT} \rangle$. This procedure was for instance used in [5] to extract a global relaxation time, whose temperature dependence was tentatively fitted to a Vogel-Tammann-Fulcher (VTF) form $\exp[A/(T-T_0)]$ with however $T_0
leq T_c$. The framework put forward above allows us in fact to rationalize this result. The average number of hops performed by a random walker between two nodes, H_{MFPT} , does not indeed depend on the temperature. On the other hand, the temperature determines the interplay between the physical time and the number of hops: the time needed to perform Hhops is $\sum_{i=1}^{H} \tau_i$, where $\tau_i = e^{\beta f(k_i)}$ is the residence time in trap *i*. Therefore, $\langle t_{MFPT} \rangle = H_{MFPT} \langle \tau \rangle$, where $\langle \tau \rangle$ depends on temperature, P(k) and f(k) as given by Eq. (1). Let us consider the concrete example of the UCM with degree distribution $P(k) \sim k^{-\gamma}$, cut-off $k_c \sim N^{1/2}$, and $f(k) = E_0 \log(k)$. In the continuous degree approximation, this leads to

$$\langle \tau \rangle \simeq \int_{-\infty}^{k_c} dk k^{1+\beta E_0 - \gamma} \simeq k_c^{2+\beta E_0 - \gamma}.$$
 (8)

Since H_{MFPT} is of order N [16], we obtain

$$\langle t_{MFPT} \rangle \simeq \begin{cases} N & \text{if } \beta E_0 < \gamma - 2\\ N^{2 + (\beta E_0 - \gamma)/2} & \text{if } \beta E_0 > \gamma - 2. \end{cases}$$
(9)

In the case of an exponential degree distribution,

$$\langle \tau \rangle \simeq \int_{-\infty}^{k_c} dk k e^{(\beta E_0 - 1)k/m} \simeq \frac{(\beta E_0 - 1) \frac{k_c}{m} - 1}{\underline{(\beta E_0 - 1)^2}} e^{(\beta E_0 - 1)k_c/m},$$

and using $k_c \sim m \log N$, we obtain $\langle t_{MFPT} \rangle \simeq N$ for $\beta E_0 < 1$ and $\langle t_{MFPT} \rangle \simeq N^{\beta E_0}$ for $\beta E_0 > 1$. Figure 3 shows the comparison of numerical data with the prediction of Eq. (9). The top panel also shows how, interestingly, a Vogel-Tammann-

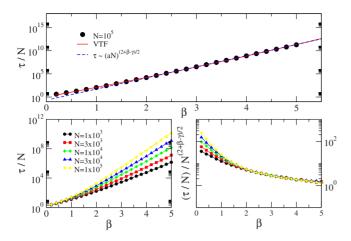


FIG. 3. (Color online) MFPT for scale-free uncorrelated random networks. Here E_0 =1. Top: γ =2.2 and N=10⁵; both Eq. (9) and a VTF fit (with T_0 \approx 0.023) are shown. Bottom: γ =3 and various network sizes. For $\beta < \beta_c$ =1, $\tau^{\alpha}N$, while $\tau^{\alpha}N^{2+(\beta E_0-\gamma)/2}$ for $\beta > \beta_c$.

Fulcher form $\exp[A/(T-T_0)]$ can also fit the data; however, the value of $T_0 \sim 0.023$ has here no clear significance, while Eq. (9) provides a straightforward interpretation of the data. In summary, we have put forward a simple mathematical

model for the dynamics of glassy systems, seen as a random

walk in a complex energy landscape. This work puts previous studies on the topology of the network of minima in a broader perspective and represents a step toward a systematic integration of tools and concepts developed in complex network theory to the description of glassy dynamics in terms of the exploration of a phase space seen as a network of minima. It opens the way to studies on how network structures (such as community structures or bottlenecks, large clustering, nontrivial correlations) impact the dynamics. Other possible modifications of our model include taking into account fluctuations of the energies within a degree class [using for instance conditional energy distributions P(E|k)instead of a relation E=f(k) and other transition rates $r(k \rightarrow k')$. A preliminary analysis shows that, for Glauber rates, the same phenomenology and the same necessary interplay between energy and degree described here are obtained. We also hope that this work will stimulate further detailed investigations on the relation between minima depth and connectivity.

A. Baronchelli and R. Pastor-Satorras acknowledge financial support from the Spanish MEC (FEDER) under Project No. FIS2007-66485-C02-01, as well as additional support through ICREA Academia funded by the Generalitat de Catalunya. A. Baronchelli acknowledges support from Spanish MCI through the Juan de la Cierva program.

- [1] P. G. Debenedetti and F. H. Stillinger, Nature (London) 410, 259 (2001); Slow Relaxations and Nonequilibrium Dynamics in Condensed Matter, Les Houches Session LXXVII, edited by J.-L. Barrat et al. (Springer, New York, 2003).
- [2] L. Angelani, G. Parisi, G. Ruocco, and G. Viliani, Phys. Rev. Lett. 81, 4648 (1998); R. S. Berry and R. Breitengraser-Kunz, *ibid.* 74, 3951 (1995).
- [3] J.-P. Bouchaud, J. Phys. I 2, 1705 (1992); C. Monthus and J.-P. Bouchaud, J. Phys. A 29, 3847 (1996).
- [4] M. Cieplak, M. Henkel, J. Karbowski, and J. R. Banavar, Phys. Rev. Lett. 80, 3654 (1998); L. Bongini *et al.*, Phys. Rev. E 79, 061925 (2009s).
- [5] S. Carmi et al., J. Phys. A 42, 105101 (2009).
- [6] S. Büchner and A. Heuer, Phys. Rev. Lett. 84, 2168 (2000); V.
 K. de Souza and D. J. Wales, J. Chem. Phys. 130, 194508 (2009); A. Heuer, J. Phys.: Condens. Matter 20, 373101 (2008).
- [7] A. Scala et al., Europhys. Lett. 55, 594 (2001).
- [8] J. P. K. Doye, Phys. Rev. Lett. 88, 238701 (2002).
- [9] C. P. Massen and J. P. K. Doye, Phys. Rev. E 71, 046101 (2005); 75, 037101 (2007); J. Chem. Phys. 127, 114306 (2007).
- [10] H. Seyed-allaei, H. Seyed-allaei, and M. R. Ejtehadi, Phys. Rev. E 77, 031105 (2008).
- [11] J. P. K. Doye and C. P. Massen, J. Chem. Phys. **122**, 084105 (2005).
- [12] D. Gfeller *et al.*, Proc. Natl. Acad. Sci. U.S.A. **104**, 1817
 (2007); D. Gfeller, D. M. de Lachapelle, P. De Los Rios, G. Caldarelli, and F. Rao, Phys. Rev. E **76**, 026113 (2007); Z.

- Burda, A. Krzywicki, O. C. Martin, and Z. Tabor, *ibid.* **73**, 036110 (2006); Z. Burda, A. Krzywicki, and O. C. Martin, *ibid.* **76**, 051107 (2007); M. Baiesi *et al.*, *ibid.* **80**, 011905 (2009).
- [13] A. Barrat, M. Barthélemy, and A. Vespignani, *Dynamical Processes on Complex Networks* (Cambridge University Press, Cambridge, 2008).
- [14] S. N. Dorogovtsev, A. V. Goltsev, and J. F. F. Mendes, Rev. Mod. Phys. 80, 1275 (2008).
- [15] Note that such rates are phenomenological ones, and it would also be interesting to consider more realistic transition rates based on the microscopic knowledge of the potential-energy surface.
- [16] S. Redner, A Guide to First Passage Processes (Cambridge University Press, Cambridge, 2001); J. D. Noh and H. Rieger, Phys. Rev. Lett. 92, 118701 (2004); S. Condamin et al., Nature (London) 450, 77 (2007).
- [17] M. Catanzaro, M. Boguñá, and R. Pastor-Satorras, Phys. Rev. E 71, 027103 (2005).
- [18] The equilibration proceeds therefore in an "inverse cascade" from the small nodes to the hubs, while usual diffusion processes on networks (random walks, epidemics) visit first large degree nodes and then cascade towards small nodes [13].
- [19] For $P(k) \sim e^{-k/m}$ and $f(k) = E_0 k/m$, the same reasoning applies with $k_w \sim \ln(t_w)$, and $P(k;t_w) \sim k e^{-k/m}$ for $k \gg k_w$, $P(k;t_w) \sim k e^{(\beta E_0 1)k/m}$ for $k \ll k_w$ (not shown).
- [20] Other scalings are of course obtained when k_c scales in a different way with N due for example to the presence of degree correlations [17].